

DrCloudEHR™ December 2023 Release Notes

Release to Staging Site – November 26, 2023

Release to Production Site – December 3, 2023



Table of Contents

P	Practice	4
	Setup Golden Thread Rules to review MDTPs every X number of days	
	Ability to hide the "due date" at the Counselor Dashboard	5
	Ability to setup programs as separate entities connected to a Facility	6
	Simplify and streamline the forms' review process with supervisor signature mapping. Easily selected category and facility you need	
В	Silling	9
	Print CMS-1500 Claim Forms with page-specific totals on each page	9
	Introducing the new "Downloaded" status for claim submissions in DrCloudFHR	10



Overview

This document contains the Release Notes for December 2023. Upon receipt, please review and test these changes in your Staging Site as soon as possible. The updates may have different effects, depending on your configuration. Use the following tags to understand the impact of the updates on your site:





Available to all users when released

Dependent on the activation of other feature(s)





Some setup is required after the release

Requires purchase and additional setup

Please note that the terms *client*, *patient*, and *individual* are used interchangeably throughout this document, depending on the nature of the feature.

If you have any questions regarding Staging Sites or this Release, please don't hesitate to contact our support team at support@drcloudemr.com.

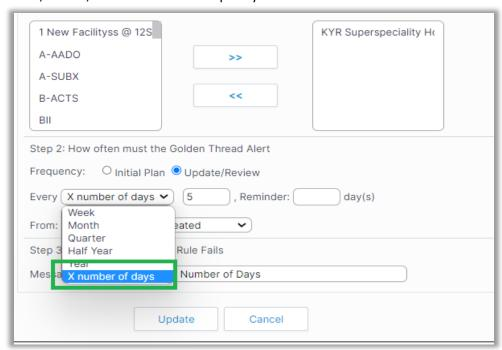


Practice

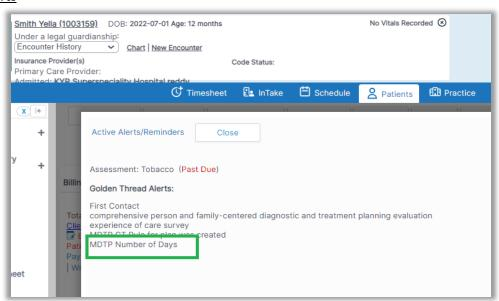
Setup Golden Thread Rules to review MDTPs every X number of days

Core Setup

Authorized users can now setup Golden Thread Rules to review MDTPs every "X number of days" option along with week, month, etc. for reminder frequency.



Active Alerts



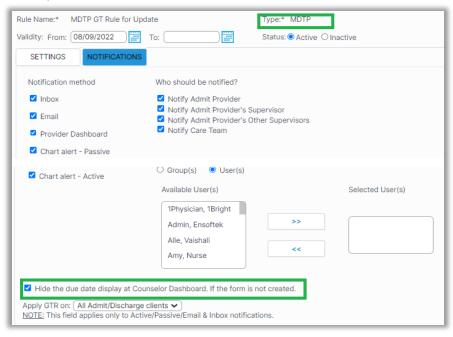


Ability to hide the "due date" at the Counselor Dashboard



Practice → Administrative → Golden Thread → Golden Thread Rules

DrCloudEHR now includes a checkbox to hide the due date display at Counselor Dashboard if the form has not been created yet.



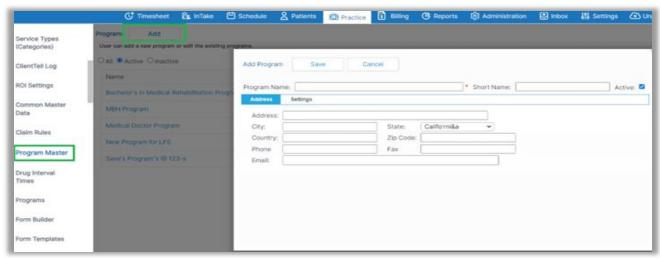


Ability to set up programs as separate entities connected to a Facility

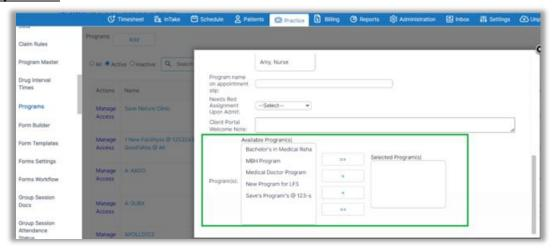


DrCloudEHR now includes a global setting to add new programs and map it to specific facilities or all facilities. One Facility or Location may offer multiple programs and one program may be offered at multiple facilities. These relationships can be setup in the Program Master and the Facility Master as shown below. Please work with your Account Manager to learn more about this feature and how it may affect your organization/agency. Below is a list of screens that provide the program option once this setting is enabled for your agency.

Program Master:



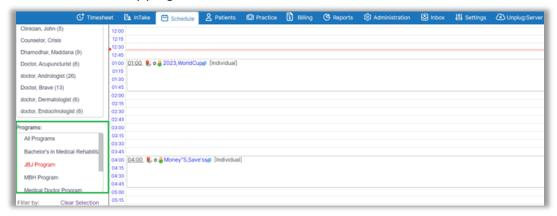
Facility Master:





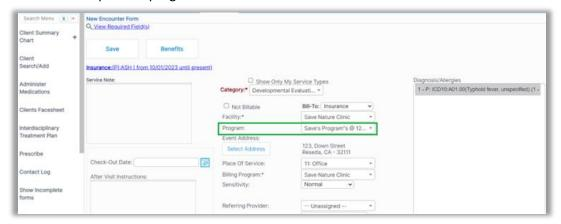
Schedule:

Authorized users can filter by program on the schedule.



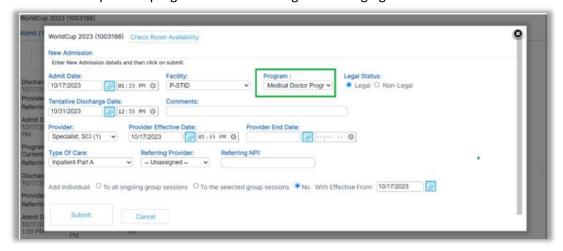
New Encounter:

Authorized users can pick the program on the New Encounter Form.



Admit/Discharge:

Authorized users can pick the program when admitting or discharging a client.



Billing Manager:

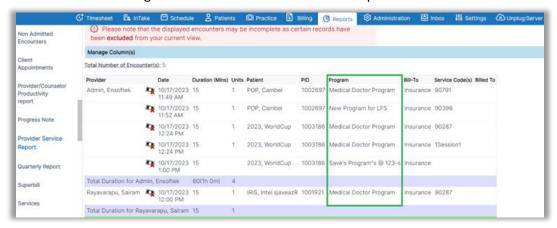
- Added a new filter "Program" to fetch the encounters associated with the selected program.
- Displaying the Program names (next to facility name) associated with the encounter facility at the Billing Manager result area.





Provider Service Report:

You can now use the new Program filter on the Provider Service Report as well.

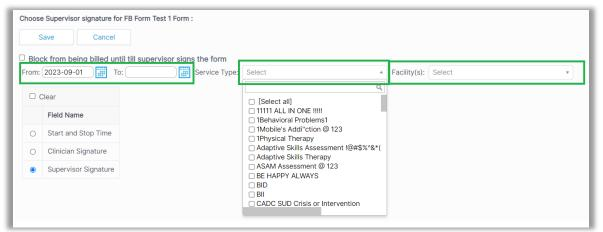


Simplify and streamline the forms' review process with supervisor signature mapping. Easily select the category and facility you need.



Practice → Administrative → Forms Settings → Supervisor signature mapping for forms review

DrCloudEHR now provides the ability to select the Category and Facility while creating an encounter. This allows for supervisor signature mapping for forms review's based on the selected facility and category.






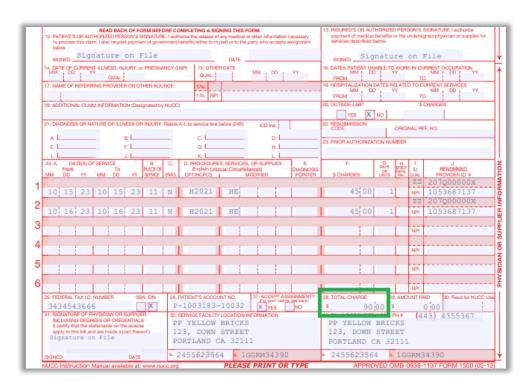
Billing

Print CMS-1500 Claim Forms with page-specific totals on each page

✓ Core

Now, when printing claims, DrCloudEHR provides page-by-page totals if there are more than 6 line items.



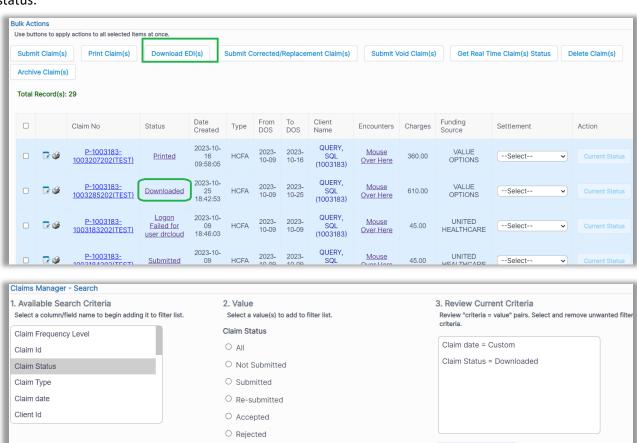




Introducing the new "Downloaded" status for claim submissions in DrCloudEHR



Authorized users can now easily download EDI files in the Claims Manager. Once a user downloads an EDI file for a claim DrCloudEHR changes the status to "Downloaded". You can also filter claims using this status.



Remove Selected

Search in all claim statuses $\ \square$

O Created

O Updated

ArchivedPrintedDownloadedOther